



# ORDER OF SALE (SALE NO. 16 – 28<sup>TH</sup> / 29<sup>TH</sup> APRIL 2025)

Main Sale Order – 1 (Leafy / Semi Leafy / Tippy / Premium / 1A)
JOHN KEELLS PLC
LANKA COMMODITY BROKERS LTD
BARTLEET PRODUCE MARKETING (PVT) LTD
MERCANTILE PRODUCE BROKERS (PVT) LTD
FORBES & WALKER TEA BROKERS (PVT) LTD
EASTERN BROKERS. LTD.
ASIA SIYAKA COMMODITIES PLC.
CEYLON TEA BROKERS PLC

Main Sale Order – 2 (H & M / Off Grade / Dust)
MERCANTILE PRODUCE BROKERS (PVT) LTD
ASIA SIYAKA COMMODITIES PLC.
JOHN KEELLS PLC
EASTERN BROKERS. LTD.
CEYLON TEA BROKERS PLC
LANKA COMMODITY BROKERS LTD
BARTLEET PRODUCE MARKETING (PVT) LTD
FORBES & WALKER TEA BROKERS (PVT) LTD

Ex-Estate
EASTERN BROKERS. LTD.
JOHN KEELLS PLC
BARTLEET PRODUCE MARKETING (PVT) LTD
CEYLON TEA BROKERS PLC
LANKA COMMODITY BROKERS LTD
ASIA SIYAKA COMMODITIES PLC.
FORBES & WALKER TEA BROKERS (PVT) LTD
MERCANTILE PRODUCE BROKERS (PVT) LTD



## **AUCTION DETAILS**

Auction No.	16		
Detec	28 <sup>th</sup> / 29 <sup>th</sup> April 2025		
Dates	No. of Lots	Qty – kg	
Ex Estate	944	949,861	
Main Sale Total	11,578	5,496,168	
High & Medium	2,112	1,024,630	
Low Grown - Leafy	2,317	914,475	
Low Grown - Semi Leafy	1,709	743,600	
Low Grown Tippy	2,071	978,292	
Premium / Flowery	372	58,120	
Off Grades	2,366	1,204,279	
Dust	631	572,772	
Grand Total	12,522	6,446,029	
Reprints	1,013	479,057	
Total No. of Lots Offered		12,522	
Total Quantity Offered (kg)		6,446,029	

## **PROMPT DATES**

Auction No.	Buyers	Sellers
16	05/05/2025	06/05/2025



### **COMMENTS**



Global tea auction centres witnessed selective demand across all markets last week, with a few improved brighter teas meeting modest gains, whilst a large majority of lesser quality, plainer teas declined.

0.95Mkg of Ex- Estate teas on offer met with lower demand. Select Best Western High Grown BOPs declined sharply, the below best and plainer varieties too were mostly easier. Select best Western High Grown BOPFs declined substantially, however the below best and plainer sorts were easier to a lesser extent following quality. Nuwara Eliya BOPs mostly remained unsold, a few selected BOPFs invoices sold at dearer levels, the others remained unsold. Uda Pussellawa BOPs were easier, the BOPFs declined from last levels. Uva BOPs were tending easier, the BOPFs declined from last levels. Low Grown CTC BP1s were firm, the High and Medium sorts were tending irregular. Low Grown CTC PF1s commenced easier, but gained towards the latter part of the sale, the High and Mediums sorts barely maintained last levels and were irregularly lower.

The 2.6Mkg of Low Grown teas on offer met with reasonable demand. In the Leafy segment, well-made OP/OPAs were lower, others met with fair demand. OP1s in general were firm. BOP1s were firm on last levels. PEKOEs were firm, PEKOE1s were firm to dearer. In the Small Leaf segment, well-made FBOPs/ FBOPF1s were firm to dearer, the rest met with mixed interest. BOPF.SP, BOPF, BOP.SP and BOPs were easier. FBOPF varieties were firm on last. Premium Flowery teas met with irregular demand.

Turkey, Russia and the C.I.S countries lent fair support. Libya and Iraq were active.





### **MARKET DESCRIPTION**

#### **Western Teas**

Select best Western High Grown BOPs declined Rs.50/- to Rs.100/- and more, the below best and plainer sorts too were easier by Rs.50/- to Rs.80/-. Select best Western High Grown BOPFs declined by Rs.100/- to Rs.200/- at times, the below best and plainer varieties too were easier by Rs.50/- to Rs.100/- on average. Medium BOPs were firm to a little irregular. The BOPFs declined by Rs.50/- on average.

#### **Nuwara Eliya Teas**

BOPs mostly remained unsold. A few selected invoices of BOPFs sold at dearer rates, however the others remained unsold.

#### **Uva Teas**

Uva BOPs were tending easier by Rs.50/- to Rs.60/-. The BOPFs too eased by Rs.40/- to Rs.60/- on average. Uda Pussellawa BOPs declined Rs.20/- to Rs.30/- and more. The BOPFs were easier by Rs.50/- to Rs.80/-.

#### **CTC Teas**

Low Grown CTC BP1s were firm. The High and Medium sorts were tending irregular. Low Grown CTC PF1s commenced easier, but gained Rs.20/- to Rs.40/- towards the latter part of the sale. The High and Medium sorts barely maintained last levels and were irregularly easier.

## **QUOTATIONS**

	BOP – RS.	BOPF – RS.
Good Westerns	1140 – 1300	1200 – 1380
Average Westerns	1000 – 1120	1100 – 1180
Plainer Westerns	850 – 960	920 – 1080
Western Mediums	830 – 1600	780 – 1120
Uva Teas	900 – 1240	960 – 1200
Nuwara Eliya Teas	1200	1300 – 1400
Uda Pussellawa Teas	830 – 900	870 – 900
CTC (BP1 and PF1)	780 – 1220	750 – 1550



### MARKET DESCRIPTION



#### **Low Grown**

Select best OP1s met with declining demand, best types were irregular, below best and secondaries however met with good demand. Well-made OPs tended lower, below best and secondaries were firm on last levels. Select best OPAs were irregular, best types were lower, secondaries met with fair interest. Well twisted BOP1s were firm, best and below best types were firm to lower, bold mixed types declined sharply. Well-made Pekoes were firm to selectively dearer, bold Pekoes were easier, mixed open types were lower to last. All Pekoe1s met with good interest.

BOPs in general were firm. BOP.SPs and BOPF.SPs were firm to easier. BOPFs in general were firm. All FBOPF1s in general were firm. Select best FBOPs were easier, the best and below best varieties were firm, whilst the bolder types were easier. Select best FBOPF varieties along with the best and below best types were firm to easier, whilst the bottoms declined. Premium Flowery teas met with irregular demand.

#### **Off Grades**

Select best FGS1s were lower by Rs.20/- to Rs.40/- whilst best types depreciated by Rs.10/- to Rs.30/- and more towards the closure, below best and poorer sorts were lower by Rs.20/- to Rs.30/-. Select best and best BMs were firm whilst, below best and poorer sorts appreciated by Rs.20/- to Rs.40/-. Select best and best BPs were slightly dearer by Rs.40/- to Rs.50./-, below best and poorer varieties maintained on last levels. Select best BOP1As were lower by Rs.10/- to Rs.20/-, best types maintained on last levels, below best types were higher by Rs.20/- to Rs.40/-, whilst poorer types maintained on last levels.

#### **Dust**

Select best Dust1s depreciated by Rs.40/- to Rs.60/-, best and below best types declined by Rs.50/- to Rs.80/- and more towards the closure, poorer types were firm on last levels. High & Medium CTCs declined by Rs.60/- to Rs.80/-. Low Grown CTCs were maintained on last levels. Low Grown Dust/Dust1s showed an irregular demand.





# **QUOTATIONS**

	Select Best	Best	Below Best	Others
LIQUORING				
DUST-1	1280.00 - 1750.00	1160.00 - 1270.00	940.00 - 1150.00	680.00 - 930.00
OFF GRADES				
FGS1	1040.00 - 1200.00	960.00 - 1030.00	840.00 - 950.00	680.00 - 830.00
FGS	860.00 - 900.00	770.00 - 850.00	740.00 - 760.00	640.00 - 730.00
LOW GROWNS				
FBOPF / FFSP / FFEXSP	4400.00 - 5300.00	4000.00 - 4200.00	2800.00 - 3500.00	1000.00 - 1100.00
ВОР	1500.00 - 1900.00	1400.00 - 1450.00	1200.00 - 1300.00	950.00 - 1000.00
BOPSP	1500.00 - 1650.00	1200.00 - 1450.00	1000.00 - 1100.00	900.00 - 950.00
BOPF	1200.00 - 1460.00	900.00 - 1000.00	850.00 - 900.00	800.00 - 850.00
FBOPF1	1550.00 - 1700.00	1450.00 - 1500.00	1380.00 - 1400.00	1000.00 - 1050.00
FBOP	2100.00 - 2300.00	1650.00 - 1750.00	1350.00 - 1450.00	1000.00 - 1100.00
BOP1	2000.00 - 3150.00	1700.00 - 1950.00	1200.00 - 1360.00	850.00 - 1180.00
OP1	2500.00 - 3200.00	2300.00 - 2450.00	1650.00 - 2200.00	900.00 - 1600.00
OP	1400.00 - 1700.00	1280.00 - 1380.00	1180.00 - 1260.00	950.00 - 1160.00
OPA	1300.00 - 1700.00	1180.00 - 1280.00	1080.00 - 1160.00	880.00 - 1060.00
PEKOE	1480.00 - 2350.00	1300.00 - 1460.00	1180.00 - 1280.00	800.00 - 1160.00
PEKOE1	1650.00 - 2250.00	1400.00 - 1600.00	1280.00 - 1380.00	850.00 - 1260.00
DUST / DUST1	880.00 - 1400.00	800.00 - 870.00	740.00 - 790.00	670.00 - 730.00

## **EXCHANGE RATES**



The average rates currencies quoted on 29<sup>th</sup> April 2025 at 9.30 a.m. by Commercial Banks in Colombo for Telegraphic Transfers (TT).

CURRENCY	BUY RATE	SELL RATE
USD	295.39	303.79
EURO	334.91	348.07
GBP	395.02	409.39









# **TOP PRICES** (SALE NO. 16 – 28<sup>TH</sup> / 29<sup>TH</sup> APRIL 2025)



WESTERN HIGH			
ВОР	*	Wattegodde	1300.00
		Alton	1300.00
BOPSP		Dessford	1460.00
BOPF/BOPFSP		Robgill	1380.00
FBOP/FBOP1		Queensberry	1650.00
FBOPF/FBOPF1		Queensberry	1420.00
BOP1		Inverness	2050.00
OP/OPA	*	Venture	1400.00
OP1	*	Venture	1440.00
PEKOE/PEKOE1	*	Bogahawatte	1550.00
		Somerset	1550.00

WESTERN MEDIUM				
ВОР	Craighead	1600.00		
BOPSP	Ancoombra	1380.00		
BOPF/BOPFSP	Uplands	1380.00		
FBOP/FBOP1	Craighead	1950.00		
	Doombagastalawa	1950.00		
	Harangalla	1950.00		
FBOPF/FBOPF1	Craighead	1650.00		
	Harangalla	1650.00		
	Dartry Valley	1650.00		
	Ancoombra	1650.00		
BOP1	Craighead	2100.00		
OP/OPA	Ingurugala	1360.00		
OP1	Harangalla	1500.00		
	New Baddegama	1500.00		
	Super	1300.00		
PEKOE/PEKOE1	Uplands	2250.00		

UDA PUSSELLAWA				
ВОР		Kirklees	900.00	
		Luckyland	900.00	
BOPSP		Delmar	1180.00	
BOPF/BOPFSP		Luckyland	1080.00	
FBOP/FBOP1		Maha Uva	1500.00	
FBOPF/FBOPF1		Delmar	1420.00	
BOP1		Maha Uva	1460.00	
OP/OPA		Blairlomond	1200.00	
OP1		Maha Uva	1400.00	
PEKOE/PEKOE1		Maha Uva	1400.00	

UVA HIGH			
ВОР	*	Nayabedde	1240.00
BOPSP		Spring Valley	1380.00
BOPF/BOPFSP	*	Nayabedde	1080.00
		Bandaraeliya	1080.00
FBOP/FBOP1		Gonamotawa	1650.00
FBOPF/FBOPF1	*	Uva Highlands	1500.00
BOP1	*	Uva Highlands	1550.00
OP/OPA		Spring Valley	1360.00
OP1		Ranaya	1600.00
PEKOE/PEKOE1		Craig	1550.00

	Roseland Uva	1440.00
	Dickwella	1260.00
	Haputale Super	1260.00
	Dickwella	1440.00
	Dickwella	1750.00
	Roseland Uva	1550.00
	Dickwella	1800.00
*	Glen Alpin	1340.00
	Dickwella	1550.00
	Wewesse	1550.00
*	Sarnia Plaiderie	1600.00
	-	Dickwella Haputale Super Dickwella Dickwella Roseland Uva Dickwella * Glen Alpin Dickwella Wewesse

CTC HIGH		
PF1	Dunsinane CTC	1160.00
BP1		
BPS	Mount Vernon CTC	900.00
OF	-	

CTC MEDI	UM		
PF1		Rothschild CTC	1160.00
BP1		New Peacock CTC	1220.00
BPS		Aultmore CTC	950.00
OF		-	

NUWARA ELIYA						
ВОР		Mahagastotte	1200.00			
BOPSP		Kenmare	1000.00			
BOPF/BOPFSP	*	Lovers Leap	1400.00			
FBOP/FBOP1		Kenmare	1750.00			
OP/OPA	*	Kenmare	1200.00			
PEKOE/PEKOE1		Court Lodge	1700.00			

CTC LOW			
PF1	*	Hingalgoda CTC	1550.00
BP1	*	Kalubowitiyana CTC	1460.00
BPS		Ross Feld	780.00
OF		-	



## **TOP PRICES** (SALE NO. 16 – 28<sup>TH</sup> / 29<sup>TH</sup> APRIL 2025)

JKL	
V	
7870	

LOW			
ВОР		Mulatiyana Hills	2300.00
BOPSP		Kamarangapitiya	2200.00
BOPF		Sithaka	1460.00
BOPFSP		Rajjuruwatta Super	2350.00
FBOP		Sithaka	2350.00
		Greenwin Super	1950.00
		Sithaka	1950.00
FBOP1		Ganganee	1950.00
FBOPF		Katanwila	2550.00
FBOPF1	*	Sineth	2100.00
BOP1		Pothotuwa	3150.00
OP1		Dampahala	3200.00
	*	Kiruwanaganga	2850.00
ОР	*	Berubeula	1700.00
	*	Morawakkorale	1600.00
OPA		Miriswatte	1700.00
PEKOE		Liyonta	2350.00
PEKOE1		Dampahala	2250.00
		New Laksakanda	2250.00
		Stream Line	2250.00

PREMIUM		
FBOPFSP	Kurunduwatta	4350.00
FBOPFEXSP	Ivy Hills	5700.00
FBOPFEXSP1	Lihiniyawa	5500.00

DUST			
DUST1	*	Mattakelle	1750.00
P.DUST	*	Hingalgoda CTC	1420.00
		Ceciliyan CTC	1420.00
		Kalubowitiyana CTC	1420.00

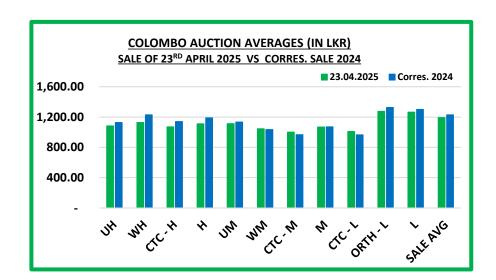
OFF GRADES			
FNGS/FNGS1		Wanarajah	1200.00
PFNGS	*	Hingalgoda CTC	1220.00
BM	*	Bogoda	1120.00
ВР		Falcon Lanka	1280.00
BOP1A		Chandrika Estate	1260.00

- \*\* MORE THAN ONE TOP PRICE OBTAINED
- \* TEAS SOLD BY JOHN KEELLS PLC
- + ALL TIME RECORD PRICE
- ++ ALL TIME RECORD PRICE EQUALED





## **COLOMBO AUCTION AVERAGES**



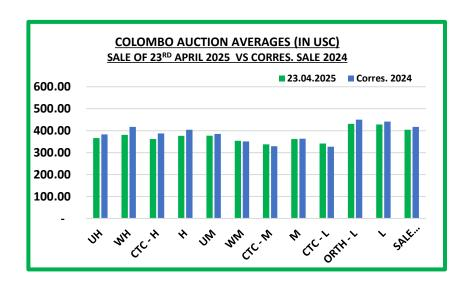
	Sale of 08/04/2025 In LKR	Sale of 23/04/2025 In LKR	Corres. 2024 In LKR
Uva High Growns	1076.89	1082.41	1128.06
Western High Growns	1138.89	1126.51	1229.42
CTC High Growns	1075.34	1070.34	1140.21
Summary of High Growns	1118.45	1109.95	1189.42
Uva Medium Growns	1102.32	1113.45	1133.78
Western Medium Growns	1017.17	1044.93	1035.32
CTC Medium Growns	931.58	999.91	967.76
Summary of Medium Growns	1044.86	1068.42	1069.40
CTC Low Growns	976.75	1008.86	964.33
Orthodox Low Growns	1228.58	1274.60	1325.12
Summary of Low Growns	1216.09	1263.83	1300.06
TOTAL SALE AVERAGE	1163.91	1193.47	1228.37







## **COLOMBO AUCTION AVERAGES**

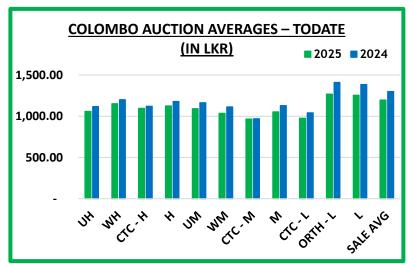


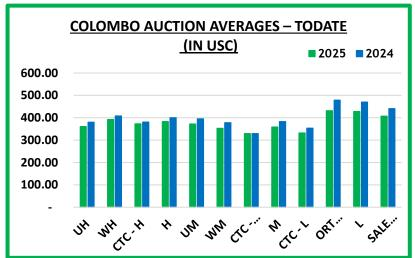
	Sale of 08/04/2025 In USC	Sale of 23/04/2025 In USC	Corres. 2024 In USC
Uva High Growns	367	366	383
Western High Growns	388	381	417
CTC High Growns	366	362	387
Summary of High Growns	381	376	404
Uva Medium Growns	376	377	385
Western Medium Growns	347	354	351
CTC Medium Growns	317	338	329
Summary of Medium Growns	356	362	363
CTC Low Growns	333	341	327
Orthodox Low Growns	419	431	450
Summary of Low Growns	414	428	441
TOTAL SALE AVERAGE	397	404	417











January to Data (Sala No. 15)	2025	2024	2025	2024
January to Date (Sale No.15)	LKR	LKR	USC	USC
Uva High Growns	1060.11	1117.99	361	380
Western High Growns	1152.34	1201.89	392	408
CTC High Growns	1096.67	1121.05	373	381
Summary of High Growns	1125.47	1179.48	383	400
Uva Medium Growns	1092.76	1164.30	372	395
Western Medium Growns	1036.90	1114.14	353	378
CTC Medium Growns	965.44	970.19	329	329
Summary of Medium Growns	1053.73	1128.87	359	383
CTC Low Growns	975.07	1041.63	332	354
Orthodox Low Growns	1269.15	1410.40	432	479
Summary of Low Growns	1255.99	1384.93	428	470
TOTAL SALE AVERAGE	1196.22	1299.60	407	441





SKL	1
V	
7870	

FROM 01 <sup>ST</sup> TO 23 <sup>RD</sup> APRIL 2025	LKR
Uva High Growns	1102.94
Western High Growns	1152.18
Summary of High Growns	1135.70
Uva Medium Growns	1123.36
Western Medium Growns	1032.38
Summary of Medium Growns	1061.80
Summary of Low Growns	1229.85
TOTAL SALE AVERAGE	1177.36









# ALL BROKERS PRIVATE SALE FIGURES (FOR THE PERIOD – 21ST TO 26TH APRIL 2025)

	WEEKLY	TODATE
High & Medium	150,690.45	2,280,152.05
Low	22,605.50	416,674.95
Green Tea	53,662.00	616,463.00
Organic Tea	2,284.00	127,018.00
BMF	63,800.00	708,891.00
Direct Sales	-	-
Forward Contract	57,520.00	964,336.00









## CROP AND WEATHER - FOR THE PERIOD OF 21ST TO 27TH APRIL 2025



#### Western

Bright weather with evening rainfall was recorded in Agarapatana, Dickoya and Talawakelle districts.



#### **Nuwara Eliya**

Nuwara Eliya and Kandapola reported bright mornings with occasional evening showers.



#### Uva

Badulla, Lunugala and Haputale districts recorded bright weather with occasional rainfall.



#### **Low Grown**

Bright weather with occasional showers were recorded in Deniyaya, Galle and Rathnapura districts.



#### Crop

Crop intake is high.

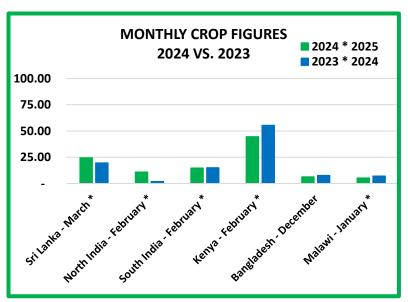


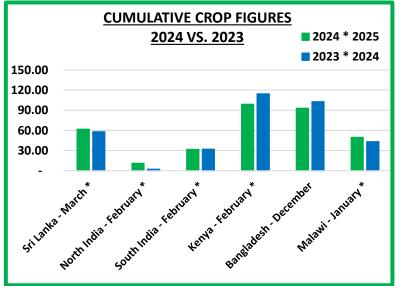




Country	Month	2024 * 2025	2023 * 2024	Cumulative + Inc. / Dec.	Cumulative	2024 *2025	2023 * 2024	Cumulative + Inc. / Dec.
Sri Lanka	March	*24.42	*19.56	+ 4.86	Upto March	*61.77	*58.16	+ 3.61
North India	February	*10.97(E)	*1.91	+ 9.06	Upto February	*11.01(E)	*2.28	+ 8.73
South India	February	*14.78(E)	*15.07	- 0.29	Upto February	*31.77(E)	*32.10	- 0.33
Kenya	February	* 44.61	* 55.44	- 10.83	Upto February	* 98.98	* 114.41	- 15.43
Bangladesh	December	6.37	7.79	-1.42	Upto December	93.04	102.95	- 9.91
Malawi	January	* 5.30	* 7.20	- 1.90	Upto January	* 49.79	* 43.35	+ 6.44

(E) - Estimated







### TEA NEWS AROUND THE GLOBE

#### SILIGURI MARKET

**SALE NO. 17 – 25<sup>TH</sup> APRIL 2025** 



#### **MARKET DESCRIPTION:**

- DEMAND FAIR FOR ESTATES AND GOOD FOR THE REMAINDER.
- PRICES EASED, PARTICULARLY FOR ESTATES.
- INTERNAL BUYERS DOMINATED WITH FAIR SUPPORT FROM EXPORTERS AND MAJOR BLENDERS.
- THE TO-DATE DUST AVERAGE IS HIGHER THAN LEAF, WHEN COMPARED TO LAST TWO YEARS.

#### 2. TOTAL AUCTION WEIGHTED AVERAGE ( ?)

	2025-26		2024-25			UPTO SALE - 17			
	SALE - 17	SALE - 16	+/-	SALE - 17	SALE - 16	+/-	2025-26	2024-25	2023-24
LEAF	195.74	205.35	-9.61	199.44	204.13	-4.69	200.72	207.46	185.73
DUST	205.40	209.57	-4.17	194.52	205.39	-10.87	208.65	206.73	183.83
TOTAL	196.70	205.79	-9.09	198.94	204.23	-5.29	201.46	207.40	185.56

SOURCE: PARCON INDIA PVT LTD

#### **GUWAHATI MARKET**

SALE NO. 17 – SALE OF 26<sup>TH</sup> APRIL 2025

- **MARKET DESCRIPTION:**
- DEMAND: GOOD FOR THE LIQUORING AND CLEANERS TEAS, WEAK FOR REMAINDER.
- LEVELS FOR ALL SORTS WERE EASIER BARRING PREMIUM DUSTS WHICH WERE WELL COMPETED FOR.
- BROWNER TEAS WITNESSED WITHDRAWALS.
- PERCENTAGE OF TEAS SOLD BETWEEN RS. 120/- TO 160/- INCREASED THIS WEEK TO 13.5% AS AGAINST 5.5% WHEN COMPARED TO THE PREVIOUS WEEK.
- HUL AND EXPORTERS OPERATED WITH SUPPORT FROM INTERNAL TRADERS AND WESTERN INDIA BUYERS.
- HUL WAS ACTIVE ON THE LIQUORING DUSTS.

#### 2. TOTAL AUCTION WEIGHTED AVERAGE (₹)

		2025-26			2024-25		U	PTO SALE - 17	
	SALE - 17	SALE - 15	+/-	SALE - 17	SALE - 16	+/-	2025-26	2024-25	2023-24
LEAF	220.96	237.45	-16.49	244.23	257.04	-12.81	227.96	255.11	214.38
DUST	230.56	237.64	-7.08	245.86	258.93	-13.07	235.04	250.76	211.56
TOTAL	224.05	237.51	-13.46	244.70	257.54	-12.84	230.20	253.93	213.66

SOURCE: PARCON INDIA PVT LTD

## **TEA NEWS AROUND THE GLOBE**



### **KOLKATA CTC / ORTHODOX MARKET**

SALE NO. 17 - 23<sup>RD</sup> / 25<sup>TH</sup> APRIL 2025

- 1. MARKET DESCRIPTION:
- DEMAND GOOD FOR LEAF AND STRONG FOR DUST.
- LEVELS FOR GOOD/BETTER MEDIUM ASSAMS WERE IRREGULAR AROUND LAST. MEDIUM/PLAINER SORTS EASED IN LINE WITH QUALITY A FEW GOOD
  CACHARS/TRIPURA BROKENS WERE READILY ABSORBED
- DOOARS BOUGHT LEAF MAINTAINED LAST WEEK'S LEVELS
- PREMIUM DUSTS APPRECIATED WITH COMPETITION, WHILST THE REMAINDER WERE IRREGULAR. MEDIUM/PLAINER ASSAMS TENDED EASIER
- WESTERN INDIA WAS MAINSTAY WITH SOME SUPPORT FROM EXPORTERS AND LOCAL TRADERS. HUL CONTINUED TO BE PREDOMINANT IN THE DUST CATEGORY. TCPL WAS SELECTIVE AT LOWER LEVELS.

#### 2. TOTAL AUCTION WEIGHTED AVERAGE (₹)

		2025-26		2024-25		UPTO SALE - 17			
	SALE - 17	SALE - 16	+/-	SALE - 17	SALE - 16	+/-	2025-26	2024-25	2023-24
LEAF	206.88	216.35	-9.47	207.56	232.22	-24.66	200.17	212.22	196.44
DUST	278.61	297.08	-18.47	261.41	286.46	-25.05	282.34	264.78	224.32
TOTAL	226.58	236.34	-9.76	218.67	240.54	-21.87	218.81	220.71	201.36

#### 1. MARKET DESCRIPTION:

- STRONG DEMAND.
- WHOLE LEAF GRADES WITNESSED KEEN COMPETITION AND APPRECIATED, AT TIMES.
- LARGER BROKENS SOLD AROUND LAST LEVELS, WHILE THE REMAINING WERE IRREGULAR AROUND LAST AND AT TIMES LOWER, PARTICULARLY THE SMALLER VARIETIES.
- FANNINGS AND THE SECONDARY GRADES WERE READILY ABSORBED.
- EXPORTERS TO THE MIDDLE EAST AND CIS OPERATED.

#### 2. TOTAL AUCTION WEIGHTED AVERAGE ( ₹ )

	WHOLE LEAF		BRO	FANNINGS	
	1ST LINE	2ND LINE	LARGER	SMALLER	LEAFY
BEST	450-500+	400-430+	340-360+	300-330+	200-230+
GOOD	400-440	350-390	310-330	280-300	180-200
MEDIUM	340-380	300-340	270-300	240-260	150-170



**SOURCE: PARCON INDIA PVT LTD** 





Auction No.		18		7
	14 <sup>th</sup> N	/lay 2025	05 <sup>th</sup> / 07 <sup>th</sup>	May 2025
Dates	No. of Lots	Qty – kg	No. of Lots	Qty – kg
Ex-Estate	951	975,658	918	923,310
Main Sale Total	8,278	4,145,455	11,503	5,486,630
High & Medium	1,141	574,611	2,246	1,068,542
Low Grown – Leafy	2,071	837,626	2,072	836,181
Low Grown – Semi Leafy	1,316	587,904	1,690	729,250
Low Grown Tippy	1,312	653,226	1,960	937,606
Premium / Flowery	248	43,647	335	50,543
Off Grades	1,527	795,038	2,581	1,316,962
Dust	663	653,403	619	547,546
Grand Total	9,229	5,121,113	12,421	6,409,940
Reprints	654	330,386	821	427,296
Total No. of Lots on Offer	9,229			12,421
Total Quantity on Offer (kg)		5,121,113		6,409,940





## **SCHEDULED CLOSING DATES**

Auction No.	Date of Sale	Ex-Estate	Main Sale
19	20 <sup>th</sup> / 21 <sup>st</sup> May 2025	02/05/2025	02/05/2025
20	27 <sup>th</sup> / 28 <sup>th</sup> May 2025	08/05/2025	08/05/2025
21	03 <sup>rd</sup> / 04 <sup>th</sup> June 2025	16/05/2025	16/05/2025



Auction No.	Buyers	Sellers
17	14/05/2025	15/05/2025
18	20/05/2025	21/05/2025
19	27/05/2025	28/05/2025



## **ORDER OF SALE** (SALE NO. 17 – 05<sup>TH</sup> / 07<sup>TH</sup> MAY 2025)

Main Sale Order – 1 (Leafy / Semi Leafy / Tippy / Premium / 1A)	Main Sale Order – 2 (H & M / Off Grade / Dust)	Ex-Estate
CEYLON TEA BROKERS PLC	BARTLEET PRODUCE MARKETING (PVT) LTD	JOHN KEELLS PLC
ASIA SIYAKA COMMODITIES PLC.	ASIA SIYAKA COMMODITIES PLC.	BARTLEET PRODUCE MARKETING (PVT) LTD
EASTERN BROKERS. LTD.	LANKA COMMODITY BROKERS LTD	CEYLON TEA BROKERS PLC
FORBES & WALKER TEA BROKERS (PVT) LTD	MERCANTILE PRODUCE BROKERS (PVT) LTD	LANKA COMMODITY BROKERS LTD
MERCANTILE PRODUCE BROKERS (PVT) LTD	FORBES & WALKER TEA BROKERS (PVT) LTD	ASIA SIYAKA COMMODITIES PLC.
BARTLEET PRODUCE MARKETING (PVT) LTD	EASTERN BROKERS. LTD.	FORBES & WALKER TEA BROKERS (PVT) LTD
LANKA COMMODITY BROKERS LTD	JOHN KEELLS PLC	MERCANTILE PRODUCE BROKERS (PVT) LTD
JOHN KEELLS PLC	CEYLON TEA BROKERS PLC	EASTERN BROKERS. LTD.

[RR:HR/SG]



## **HOLIDAY NOTICE**



We wish to inform all our valued Clients that our Head Office, Sample Room and Stores will be closed for business on the following day.

01st May 2025

Thursday

**May Day** 



### **CIRCULAR**



## **COLOMBO TEA TRADERS' ASSOCIATION**

THE OFFICE OF THE CTTA, NO. 50, NAVAM MAWATHA, COLOMBO 02.
TELEPHONE: 011 5588848, 5588849; E-MAIL; HEMARATNE@CTTA.LK / NISANSALA@CTTA.LK

CIRCULAR NO. 08 OF 2025 APRIL 09, 2025

#### **RESCHEDULING - SALE NO 17**

This serves to inform you that Sale No.17 is rescheduled to Monday 05<sup>th</sup> May and Wednesday 07<sup>th</sup> May 2025 due to the local government elections schedule for Tuesday, 06<sup>th</sup> May 2025.

Please note that all other details and auction times will remain unchanged.

OFFICE OF THE CTTA
THE COLOMBO TEA TRADERS' ASSOCIATION





Success is walking from failure to failure with no loss of enthusiasm.

Winston Churchill